### **SURFACE FITTINGS**



# HAWK, EIFFEL BLUE AND EAGLET ANTI-TAMPER WHITE IP65 LED SURFACE FITTING RANGES

This suite of elegant, slim and attractive fittings with a modern aesthetic is designed using Golden Ratio principles. The 4,000K Hawk is available complete, in 2 lumen packages, in standard and emergency versions. Integral sensor, dual or 3 step light level control and DALI or Analogue dimming for Daylight Harvesting options are available.

Eiffel Blue is available complete in 14W format fitted in Hawk shell, whilst Eaglet Glow and WW 14W gear trays are available as accessories to fit into the Hawk shell accessory.





### Applications:

- For installation in/outdoor areas where security of the light fitting is of importance such as:
- Atriums, corridors, stairwells, landings, circulation & communal areas in:
- LA Housing, Residential homes, Restaurants, Educational establishments, Hospitals, Public Buildings, transport facilities, Public toilets
- Eiffel Blue, specifically for areas where antisocial activities may take place
- Glow, specifically for accurate rendering of red hues are required such as ladies cloak or dressing rooms

#### Features: Benefits:

- Complies with the requirements of the Carbon Trusts ETCL
- Is eligible for ECA's includes costs of the fittings, installation and delivery Effectively reduces the cost of a premium installation to that of lower quality
- A range of anti-tamper surface mount fittings in a common 330mm
- Specifically for areas where security of the light fittings is of importance A common attractive aesthetic is achieved throughout the installation
- diameter shell size designed using Golden Ratio principles and comprises of two Hawk lumen packages of 950 lm & 1325 lm
- Provides a choice of light outputs to replace traditional CFL light sources on a one for one basis
- Eiffel Blue 14W is also available fitted into the Hawk shell
- Discourages loitering and makes substance injection more difficult
- To compliment the standard 4,000 K range, the Hawk anti-tamper shell is available as a separate accessory to take the Eaglet gear tray options of Warm White 3,000 K or Glow 4,000 K with high CRI  $R_a$ -90,  $R_9$ -65
- Great where a warmer light colour is preferred or a high C RI to highlight red colours such as in make-up and dressing rooms where the integrity of security is still a consideration
- Available to compliment Standard & Emergency versions are, Dual Power, 3 Step Corridor function, DALI & Analogue dimming and Integral Sensors
- Integral sens ors can solve re-wiring issues for Dual Power or 3 step dimming which is ideal to provide a pre-set level of background light
- Further energy cost savings can be implemented using daylight harvesting dimmable drivers to further reduce the buildings carbon footprint
- The ranges utilises all polycarbonate construction with Robus Pro-diffuser tested to IK10 and IP65
- Maximises light output, low glare, even light distribution without hotspots Strong and durable so provides exceptionally long physical service life
- Uses Torx T20 security screws to retain cover to base
- Provides a good level of anti-tamper properties against impulse vandalism Neutral light colour suitable for most installation types and usage
- High quality, long life Runlite 4,000 k SMD LED technology mounted on steel tray for high the rmal conductivity
- Enhances LED life with no maintenance cost for replacement lamps
- Provides exceptional light output and low power consumption to achieve exceptional efficacy
- More light per watt than many similar LED fittings available
- Comparable light output to CFL alternatives so is a one for one replacement
- Light output and colour is consistent over life
- Superb efficacy providing compliance with current & foreseeable legislation

- Solid state technology
- Can be switched by external microwave, PIR and/or photocell
- Rugged No heat filaments or electrodes to prematurely fail due to vibration & temperature variations
- Provides even greater energy savings when lighting not required
- Not detrimental to LED life as it is with Fluores cent
- 20mm gland entry and BESA box mounting points moulded into base
- Side entry flats in base sides and knockouts in trim

- Caters for direct cable entry, BESA box or surface conduit structured wiring
- Unique "clip and detachable hinge" EAGLET gear tray with single fixing
- Fast removal and replacement of gear tray during cable termination
- screw, flying lead and "SWIFT inside" 4 pole plug & play male connector
- Quick and Easy mains termination into fitting base with large termination area and terminals speeds up installation and facilitates loop in/out

Swift 4 pole female connector fitted in base

Easy to up grade gear tray - future proofing as technology evolves

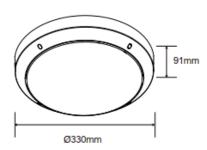


### **SURFACE FITTINGS**



# HAWK, EIFFEL BLUE AND EAGLET ANTI-TAMPER WHITE IP65 LED SURFACE FITTING RANGES

					Eaglet WW Gear Tray	Eaglet Glow Gear Tray
		HAWK		HAWK EIFFEL BLUE (below data based on tra		on trays fitted in RHKM-01)
Product Codes	Standard:	RHKM01040-01	RHKM01540-01	REEM015B460-01	RETM01530	RETM01540C90
Emergency:		RHKM01040E-01	RHKM01540E-01	NA	TBC	TBC
Comparable to CFL (W):		28	38	NA	38	38
Total Power Consumed (W):		9.6	12.7	13.8	12.4	12.7
Total Light Output (lm):		1050	1400	250lm (4,000mW @ 460 nm)	1260	1170
Efficacy (Llm/cctW):		109	110	NA	102	95
Rated LED Life (hrs):		50000	50000	50000	50000	50000
Warranty (yrs):		5	5	5	5	5
Illuminance @1m (lx):		340	450	NA	420	390
Beam Angle (Deg):		110	110	110	120	120
Correlated Colour Temp (CCT):		4000	4000	BLUE	3000	4000
Colour Rendering Index (Ra):		80	80	NA	>80	95 (R <sub>9</sub> - 70)
Emergency Light Output (lm):		120	160	NA	TBC	TBC
Emergency Illuminance @1m (lx):		40	80	NA	TBC	TBC
Ingress Protection (IP):		65	65	65	65	65
Impact Rating (IK):		10	10	10	10	10
Operating temperature range ( <sup>0</sup> C):		-20 ≤ Ta ≤ +35	-20 ≤ Ta ≤ +35	-20 ≤ Ta ≤ +35	-20 ≤ Ta ≤ +35	-20 ≤ Ta ≤ +35
Output drive current (mA):		350	350	350	350	350
Operating Voltage:		220-240	220-240	220-240	220-240	220-240
Power Factor:		>0.9	>0.9	>0.9	>0.9	>0.9
Diameter/Depth (mm):		330/91	330/91	330/91	330/91	330/91
Weight (Kg):		1.28/1.54	1.28/1.54	1.45	1.28/1.54	1.28/1.54



# Accessories:

Order Codes HAWK Medium Shell for Below Gear Trays RHKM-01 Eaglet 14W GLOW CRI R<sub>a</sub>-90, R<sub>9</sub>-65 Gear Tray RETM01540C90 Eaglet 14W 3,000K WARM WHITE Gear Tray RETM01530

Trim Accessories For All Hawk derivatives:

Grey. RHKMTRIM-24 Grey Eyelid: RHKMEY-24 Grey Cross Grid: RHKMCR-24 Black: RHKMTRIM-04 RHKMEY-04 Black Eyelid: Black Cross Grid: RHKMCR-04

## Construction:


Body and diffuser manufactured from tough, high impact polycarbonate achieves Impact rating of IK10, to provide the greatest resistance possible to damage. Stainless steel Torx T20 anti-tamper screws for cover to base fixing

### Standards & Approvals:

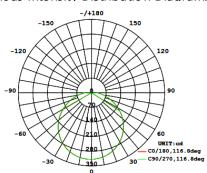
Complies with:

Requirements of the ETCL for Enhanced Capital Allowances Parts L1 & L2 of the UK Building Regulations

### Cone Illuminance Diagram:



### Luminous Intensity Distribution Diagram:



Diagrams for 10W versions. All others available on request.

